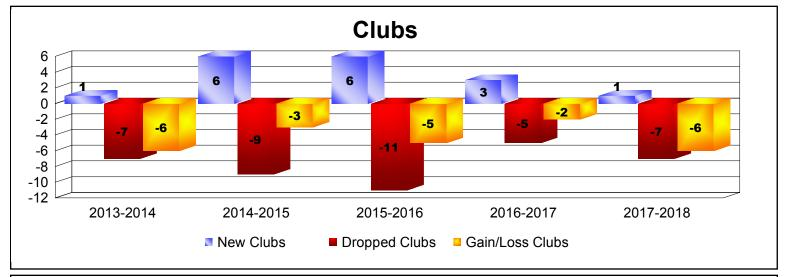
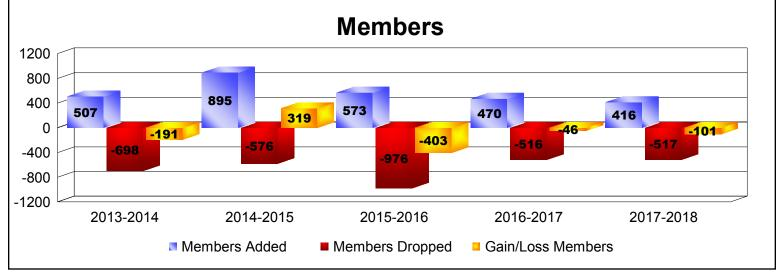
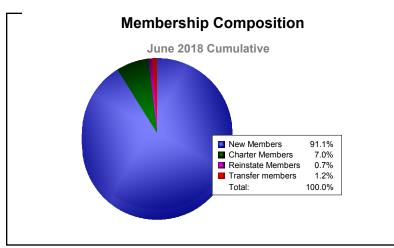
District 354 C

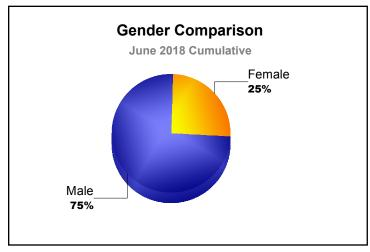
As of June 2018 Cumulative

Year	New Clubs	Dropped Clubs	Gain/ Loss Clubs	New Members	Charter Members	Reinstate Members	Transfer Members	Total Member Added	Total Members Dropped	Gain/ Loss Members
2013-2014	1	-7	-6	376	27	86	18	507	-698	-191
2014-2015	6	-9	-3	670	191	19	15	895	-576	319
2015-2016	6	-11	-5	286	178	98	11	573	-976	-403
2016-2017	3	-5	-2	369	84	7	10	470	-516	-46
2017-2018	1	-7	-6	379	29	3	5	416	-517	-101
Average	3	-8	-4	416	102	43	12	572	-657	-84









MBR0065 Page 1 of 1 8/27/2018 9:23:54AM